
# Apple Theme

## Tot School Week



© 2014, Heather Greutman, GoldenReflectionsBlog.com

Copyright 2014, Heather Greutman

www.GoldenReflectionsBlog.com

All rights reserved

#### **Terms of Use:**

This publication may not be reproduced, stored, or transmitted in whole or in part, in any form or by any means, electronic, mechanical, or otherwise, without prior written consent from the publisher and author. It may be stored on your computer for personal use. One copy of this book may also be printed for your own personal use. You may print multiple pages of the designated printables for each activity for your own personal use.

If you wish to share this activity packet with a friend or family member, please direct them to this post: http://goldenreflectionsblog.com/free-printables

#### **Disclaimer:**

All activities are designed for complete adult supervision. Please use your own judgement with your child and do not provide objects that could pose a choking hazard to young children. Never leave a child unattended during these activities. Please be aware of and follow all age recommendations on all products used in these activities. Golden Reflections Blog is not liable for any injury when replicating any of the activities found on this blog or in this printable packet.

Graphics user with permission from: My Cute Graphics

Scriptures quoted from The Holy Bible, New Century Version, copyright © 1987, 1988, 1991 by Word Publishing, Dallas, TX, 75039. Used by permission.

For step by step directions and pictures on how to use this packet, visit this post

Apple Theme Tot School Week



## **Apple Theme Week Activities**

#### **Practical Life Skills**

Set up the apple cutting station at a low table or the kitchen counter with a step stool.

#### You will need:

- Apple cutting tool
- · Dull knife for small children or butter knife
- Plate

Have your child cut the apple in half with a butter knife or into sections with the apple cutting tool.

For smaller toddlers, assist them with cutting the apple into sections using the apple cutting tool and then have them cut the slices into bite size pieces for a yummy apple snack.

#### **Apple Paint Prints**

Print the apple paint prints page with scripture verse (page 5) and have your child paint apple prints below the memory verse for the week. This activity can follow the Practical Life activity.

If you wish to not sure the scripture, simply provide a plain piece of white paper for your child to use the make the apple prints on.

## **Apple & Oat Sensory Bin**

- Apple & Oat Sensory Bin from (affiliate link) The Preschool Journey by Angela Thayer.

#### **Apple Tree Play Dough Mat**

- Get your free fall play dough mats here from This Reading Mama.

## **Apple Theme Color Sequencing, Matching, and Patterns**

Print out pages 6-7 below and set up with circle shaped play dough (red, yellow, and green). It is best to laminate these pages so they hold up while using the play dough.

You can provide the entire page at one time, or cut each line into strips and just provide one strip at a time for your child to complete.

### **Apple Theme Dot Marker Numbers 1-10**

Print out the apple theme dot marker pages 8-17 with numbers 1-10. Set up on a tray and provide the red and green dot markers.


#### **Bible Verse for the Week (Optional)**


"Then God said, "Let the earth produce plants - some to make grain for seeds and others to make fruits with seeds in them." Genesis 1:11, NCV


#### **Homemade Green Apple Play Dough Recipe (Optional)**


**CLICK HERE** to get the recipe for green apple play dough.


Then God said, "Let the earth produce plants - some to make grain for seeds and others to make fruits with seeds in them." Genesis I:II, NCV














© 2014, Heather Greutman, GoldenReflectionsBlog.com




© 2014, Heather Greutman, GoldenReflectionsBlog.com







© 2014, Heather Greutman, GoldenReflectionsBlog.com




© 2014, Heather Greutman, GoldenReflectionsBlog.com



© 2014, Heather Greutman, GoldenReflectionsBlog.com



© 2014, Heather Greutman, GoldenReflectionsBlog.com



© 2014, Heather Greutman, GoldenReflectionsBlog.com